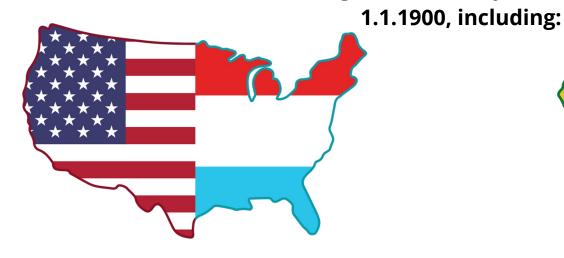
# Analysis of New Luxembourgish Nationals: 2023

Daniel ATZ Founder of LuxCitizenship 1/22/24

# **Ministry of Justice Update**

According to the Ministry of Justice, from 2008-2023, 40.641 adults have reclaimed Luxembourgish nationality through an ancestor alive on





**3.797** Americans (+616 YoY)

**12.269** Brazilians (+4.054 YoY)

## **Nationality Procedures 2023 – Recovery (Article 89)**

Country of Origin	New Citizens (Adults only)
1. Brazil	4.054
2. USA	616
3. France	113
4. Belgium	88
TOTAL	4.930

A total of 11.904 adults obtained Luxembourgish nationality in 2023, 4.930 (41%) recovering Luxembourgish nationality through an ancestor alive on 1.1.1900.

#### Context

It's important to remember that it takes 4 months after applying for the nationality for it to come into effect.

Therefore, these statistics really concern applications from September 2022-August 2023.

The Chamber of Deputies only voted on 21.12.22 to extend the deadline to recover Luxembourgish nationality from 31.12.22-31.12.25. So the majority of applicants thought 2022 was their final deadline. As many as over 100 people per day applied in October and November 2022.

These 2023 numbers largely concern the applications from the last 4 months of 2022.



#### Context

An article in Virgule.lu stated that as of 28.3.2023, 11.495 Brazilians had reclaimed Luxembourgish nationality.

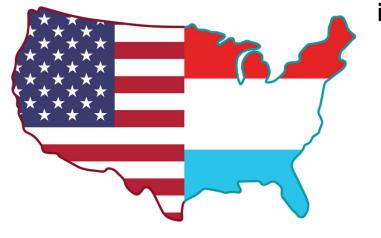
Because the delay for nationality is 4 months, 28.3.2023 would have included most of the November 2022 applicants.

Therefore, only 774 more Brazilians reclaimed the nationality from December 2022-August 2023. Probably a large majority of which was still in December 2022.



# In Perspective

Some people can still reclaim the nationality until December 2025,



including:



**712** Americans

3.013 Brazilians

However, it's important to remember that some people have abandoned their applications for different reasons (death, old age, sickness, decision not to continue).

# **Going Deeper**

# In reality, the actual increase of new nationals is significantly more than these numbers would reveal:

- -These statistics do not include minor children
- -Additionally, more and more people are applying for Luxembourgish nationality under Article 23 (parent or grandparent who is/was Luxembourgish)
- -Finally, the Ministry of Justice publishes no statistics about the people who directly receive a certificate of nationality because they were born a Luxembourgish national by simple fact of the law (Art. 7). For the US, this likely concerns up to 2x as many people as those who "reclaimed" nationality in 2023.



# **Big Picture**

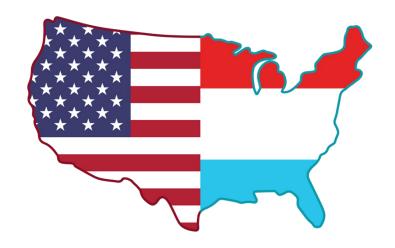
To understand how many new Luxembourgish nationals there are in the world, it's necessary to look at the statistics from the RNPP.



https://data.public.lu/fr/datasets/registre-national-des-personnes-physiques-rnpp-nombre-de-luxembourgeois-habitant-a-letranger/

#### THE REAL NUMBERS

According to the National Registry of Physical Persons, as of 31.12.23 there are:



**14.972** Luxembourgish nationals living in the USA (+2.704 YoY)



**27.632** Luxembourgish nationals living in Brazil (+7.693 YoY)

#### THE REAL NUMBERS

According to the National Registry of Physical Persons, as of 31.12.23 there are:



**541** Luxembourgish nationals living in Argentina (+120)

#### **BY COMPARISON**

If the population of Luxembourgish nationals in the US and Brazil were communes in Luxembourg, they would be equivalent to:



**USA:** Bettembourg (#8, 2% of National Population)



**BRAZIL:** Differdange (#3, 4% of National Population)

# **IN JUST A YEAR**

The 2023 increase of Luxembourgish nationals in these 2 countries alone would be equivalent to the populations of the communes:



USA: Koerich (#62)



**BRAZIL:** Wiltz (#19)

### LUXEMBOURGERS BY COUNTRY, RNPP

Country	Luxembourgers
France	32.925 (+1.445)
Brazil	27.632 (+7.693)
Belgium	27.212 (+762)
Germany	20.446 (+825)
United States	14.972 (+2.704)

Brazil overtook Belgium to become the 2<sup>nd</sup> foreign country with the most Luxembourgish nationals in residence in approximately August 2023.

#### **RNPP Numbers - 2023**

Grouping	Luxembourgish Nationals	Change Since 31/12/22
AMERICAS (US, BR, AR)	43.145	(+10.517)
Neighbors (US, BR, AR)	80.583	(+3.032)
Worldwide	137.392	(+15.043)

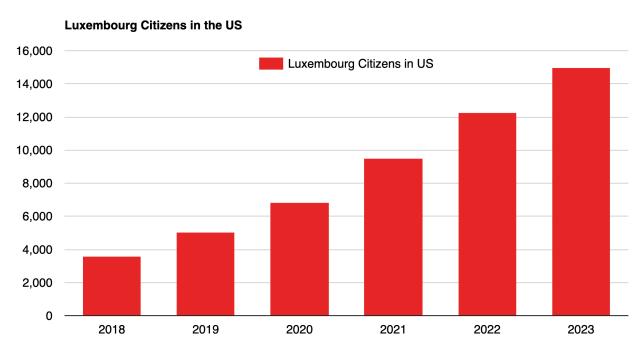
Registre national des personnes physiques (12/31/23)

The Luxembourgish nationals in the Americas make up 31% of Luxembourgers abroad, while those in the neighboring countries make up 59%.

#### **INCREASE OVER 5 YEARS - USA**

These has been an increase of 11,370 Luxembourgish nationals living in the United States since December 2018.

24% of this growth occurred in 2023 alone.



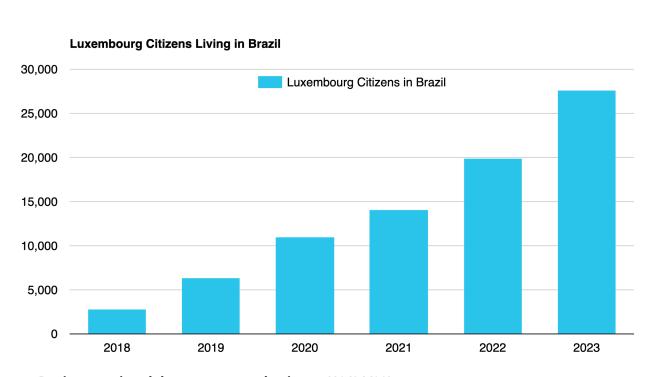
Registre national des personnes physiques (12/31/23)

#### **INCREASE OVER 5 YEARS - BRAZIL**

There has been an increase of 24,778
Luxembourgish nationals living in Brazil since December 2018.

31% of that growth comes from 2023, an increase of 7,693 citizens.

Neither figure includes people who have already moved to Luxembourg (at least 1,000).



Registre national des personnes physiques (12/31/23)

# **LuxCitizenship Estimation – 31/12/23**

The RNPP did not archive the number of Luxembourgers living abroad before 30/4/2018, however using Ministry of Justice data we've estimated the number of native Luxembourgers vs dual nationals in the Americas\*.

Country	Dual Nationals through Ancestry	Native Luxembourgers**
Brazil	26,405***	1,227
USA	13,208	1,764
Argentina	380	161

<sup>\*</sup>There are small numbers of dual nationals in Canada, Paraguay, and Mexico not included

<sup>\*\*</sup>Defined as Luxembourgish national before dual nationality came into force (2008)

<sup>\*\*\*</sup>At least 1,000 dual nationals have already moved to Luxembourg and are not counted